


) david trubridge



Navicula



Navicula is derived from nature, in this case from one of the many microscopic diatoms that float around in the worlds oceans. The flowing, segmented form is shipped as flatpack and assembled on site with push-in nylon clips. The thin curved pieces of CNC-cut bamboo plywood create a flowing structure that also casts magical patterns. It is lit from within a row of LED pin-point lights, the light source is aimed upwards to create a soft ambient glow. There are three sizes.



Features

Partially assembled Kitset

Our kitset lightshades are on average 1/30th of the volume of the assembled light. This aims to help minimize the effects of shipping and to reduce the design's environmental footprint.

Care Instructions

All wooden and/or polycarbonate lights are intended for use in dry interior conditions only and can be cleaned with a soft cloth or duster when the light is switched off. Do not use detergents.

Compliance

CE

AS/NZS

(Declarations of conformity available on request).

Warranty

This light is warranted for three years from date of purchase for failure of parts.



5002970 CONFORMS TO: UL STD 1598 certified to CSA STD C22.2 No.250.0 Canada / USA













Technical Data







Small	Medium	Large

Small	Medium	Large
Width: 570mm / 22" Height: 200mm / 8" Length: 1440mm / 57" Weight: 2kg / 4lb	Width: 900mm / 35" Height: 380mm / 15" Length: 1950mm / 77" Weight: 3kg / 7lb	Width: 1000mm / 39" Height: 450mm / 18" Length: 2500mm / 98" Weight: 6kg /14lb
5m / 16.4ft	5m / 16.4ft	5m / 16.4ft
Bamboo plywood (Sourced from FSC accredited factory)	Bamboo plywood (Sourced from FSC accredited factory)	Bamboo plywood (Sourced from FSC accredited factory)
Nylon	Nylon	Nylon
2 x 5m Suspension Wires	2 x 5m Suspension Wires	2 x 5m Suspension Wires
(Partially assembled)	(Partially assembled)	(Partially assembled)
1130mm x 750mm x 90mm 44"x 30" x 4" 0.076m³ / 2.6839ft³ 6kg / 13.22lb	1130mm x 750mm x 90mm 44"x 30" x 4" 0.076m³ / 2.6839ft³ 7kg / 15.431b	1280mm x 925mm x 130mm 50"x 36" x 5" 0.154m³ / 5.4384ft³ 13kg / 28.66lb

Finish Choices



Bamboo

All bamboo (our primary material) is secondary product, from renewable forests in China grown as a food source. We have visited these plantations and are satisfied with the quality of their systems.




Painted Lights

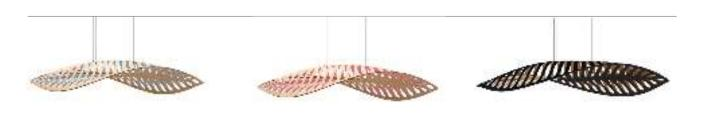
We use an acrylic low VOC (volatile organic compound) paint that is made in New Zealand. Colour swatches are available in all retailers. See the Resene website for more info. www.resene.co.nz







Lime Red Orange



Blue Pink Black 1 Side (Outside)



Black 1 Side (Inside) Black 2 Sides White 1 Side

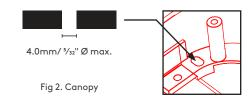


Fixings for cone gripper and canopy (fixing screws NOT SUPPLIED).

Note: Choose appropriate hardware to attach base plate (Fig.1) to ceiling substrate.

5mm/ ³/₁₆" Ø max.

Fig 1. Base Plate

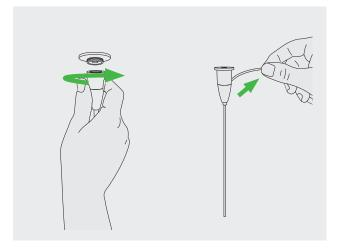




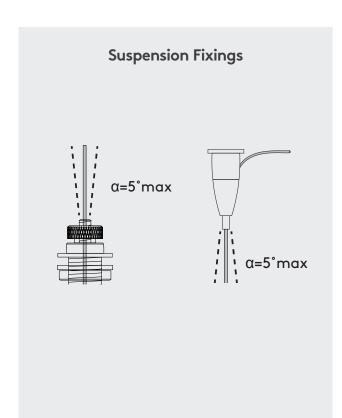
Step 1.
Unscrew baseplate.

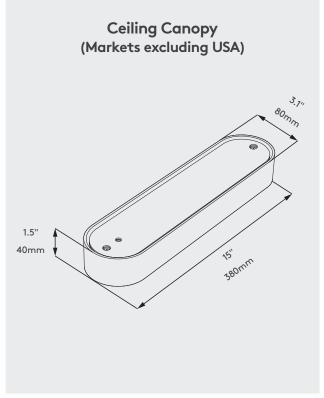


Use appropriate fixing screw to mount base plate (Fig.1).



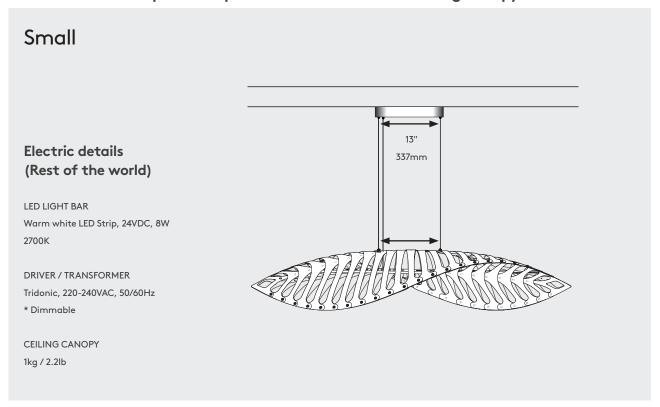
Remove cable from cone. Screw cone back onto baseplate. Re-insert cable and level light. Once desired position is set, trim excess cable.



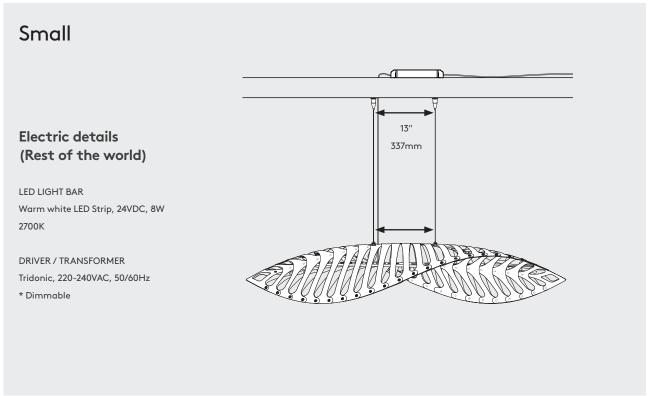


(Fig 2) Canopy

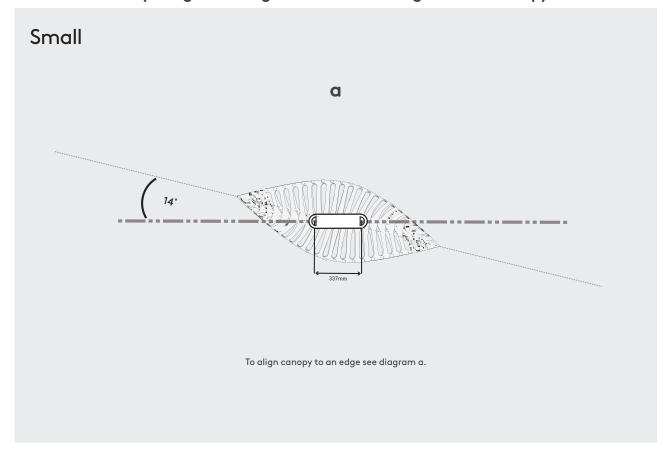
Driver/Transformer position option 1: Surface mounted ceiling canopy

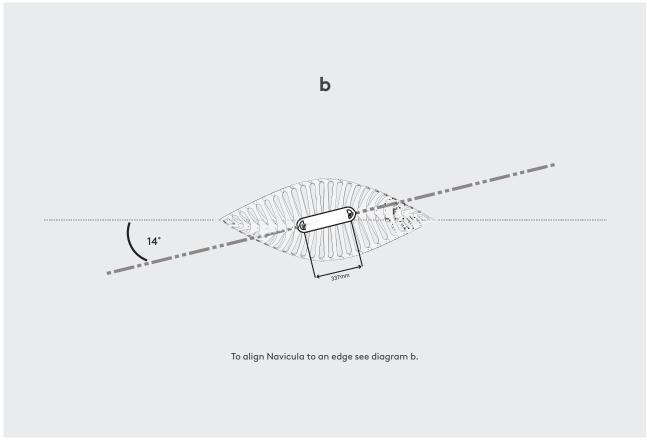


Driver/Transformer position option 2: Remote location (not using canopy)

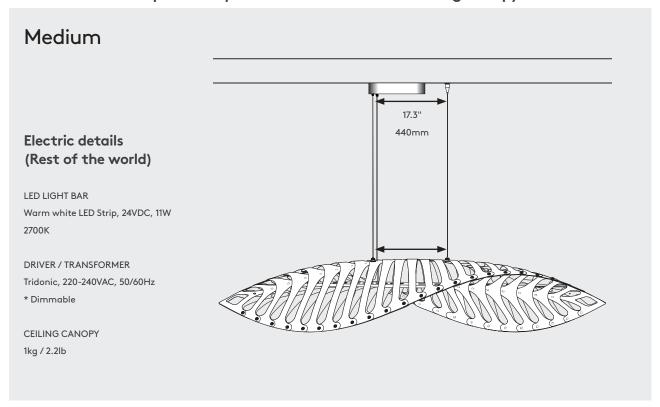


Navicula naturally hangs at 14 degree difference to alignment of canopy.

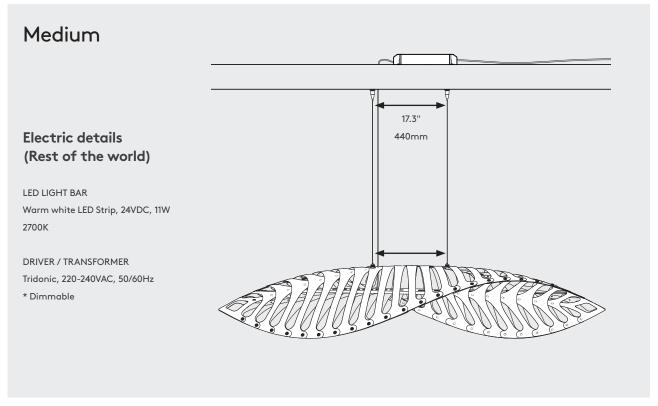




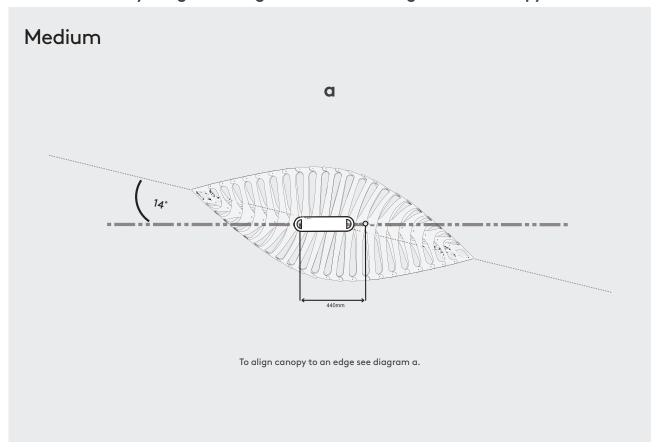
Driver/Transformer position option 1: Surface mounted ceiling canopy

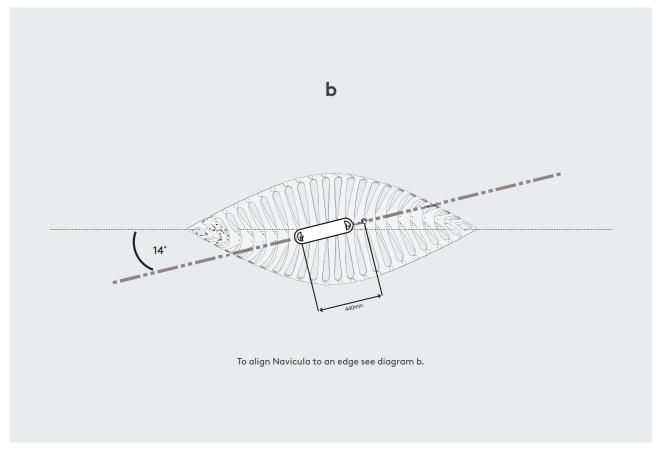


Driver/Transformer position option 2: Remote location (not using canopy)

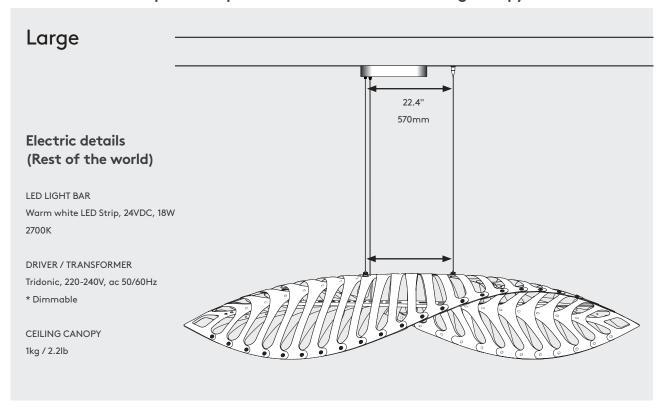


Navicula naturally hangs at 14 degree difference to alignment of canopy.

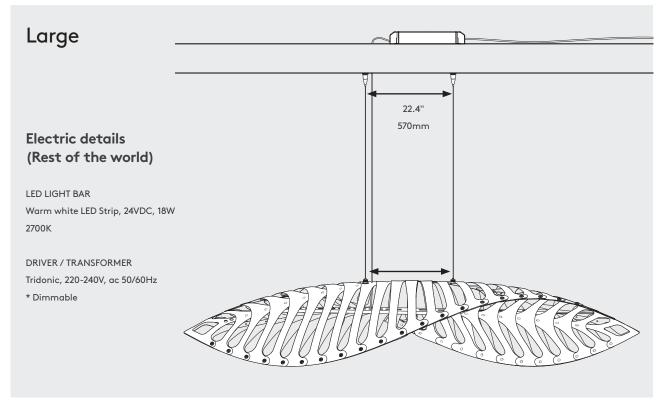




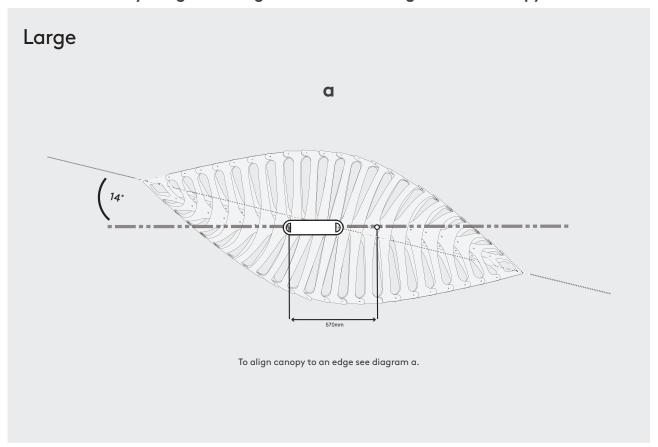
Driver/Transformer position option 1: Surface mounted ceiling canopy

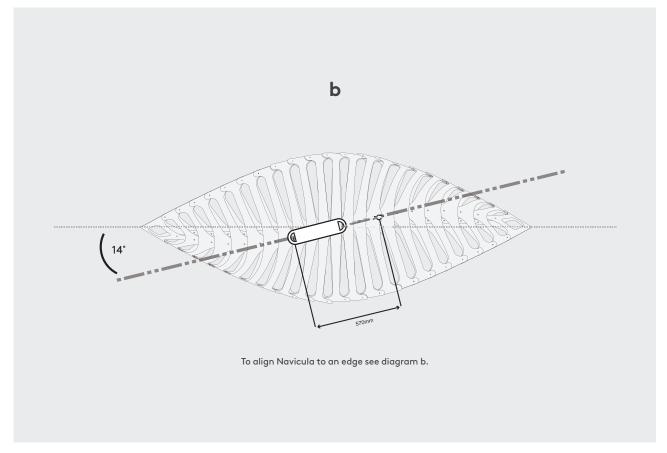


Driver/Transformer position option 2: Remote location (not using canopy)

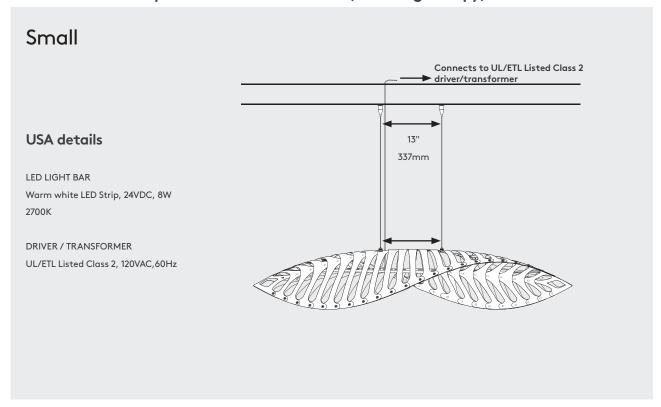


Navicula naturally hangs at 14 degree difference to alignment of canopy.

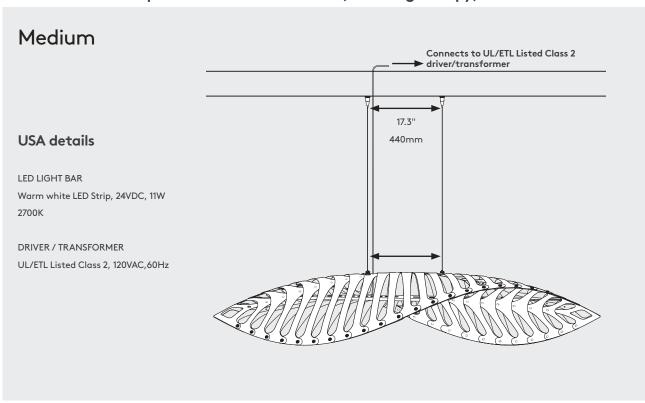




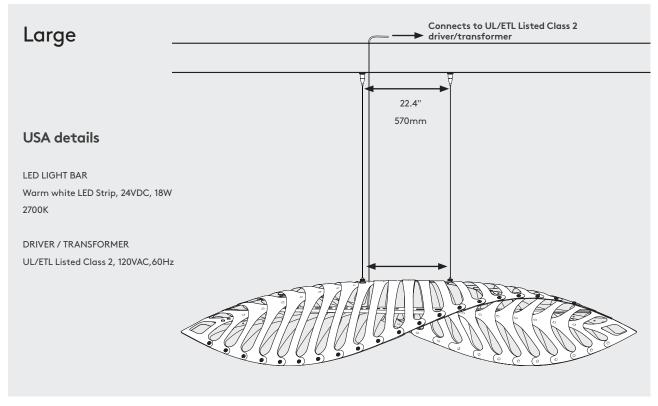
Driver/Transformer position: Remote location (not using canopy)



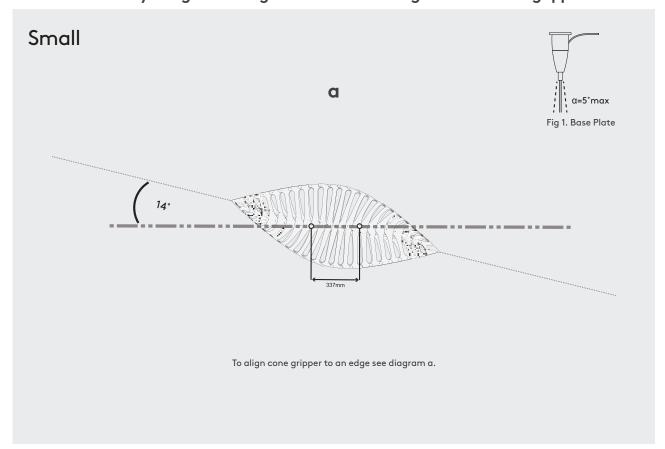
Driver/Transformer position: Remote location (not using canopy)

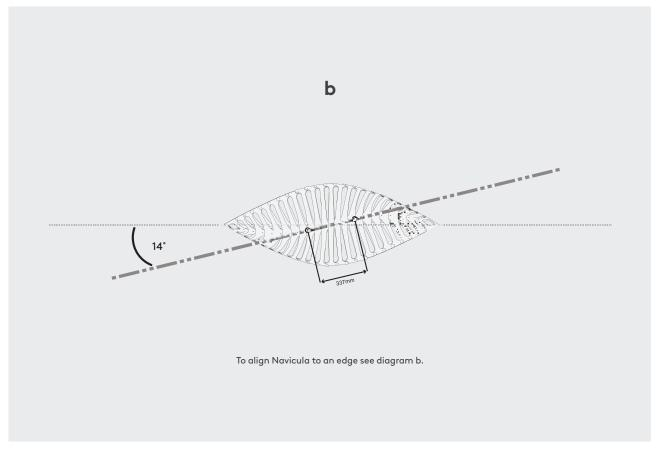


Driver/Transformer position: Remote location (not using canopy)

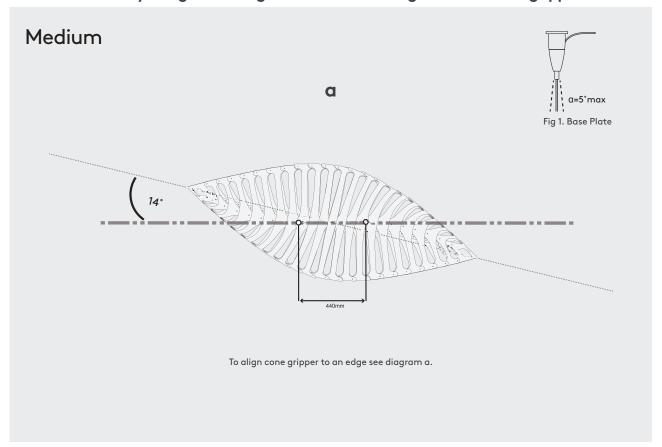


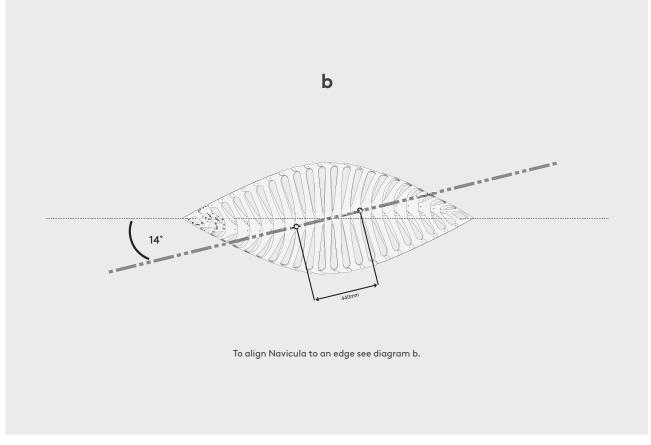
Navicula naturally hangs at 14 degree difference to alignment of cone gripper.



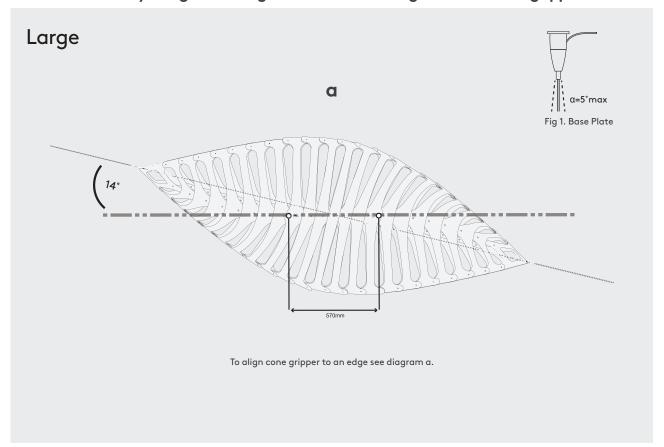


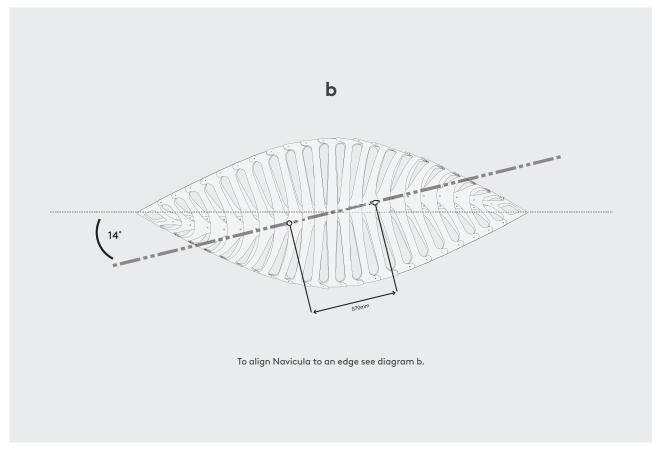
Navicula naturally hangs at 14 degree difference to alignment of cone gripper.





Navicula naturally hangs at 14 degree difference to alignment of cone gripper.





Contact

New Zealand Showroom/Head office



Contact

+64 6 6500 204 info@davidtrubridge.com Address

Corner Station Road & Groome Place, Whakatu, Hastings, Hawkes Bay, New Zealand